The First Shot Is Often the Best Shot: First-Pass Intubation Success in Emergency Airway Management

Michael Bernhard, MD,* Torben K. Becker, MD,† André Gries, MD,* Jürgen Knapp, MD,‡ and Volker Wenzel, MD, MSc§

B mergency airway management is often lifesaving but may occasionally result in severe or fatal complications.¹⁻⁴ A fatal outcome after airway management may be especially tragic when a patient was spontaneously breathing beforehand, or a rescuer induces anesthesia but fails to effectively manage subsequent apnea.⁵⁻⁸

Although alternative airway devices have been described, endotracheal intubation remains the gold standard in emergency airway management.⁹ However, even experienced care providers may encounter an unanticipated difficult airway,⁹⁻¹² underestimate airway problems, or be called to help a colleague. In these circumstances, multiple intubation attempts may result in bleeding, swelling of soft tissues, and/or oxygen desaturation,¹³ all of which can render endotracheal intubation increasingly difficult and stressful. To minimize complications of emergent airway management, we propose that airway managers should prioritize successful intubation during the first attempt.³

A doctrine of "first-pass success" does not mean routinely performing a tracheostomy or cricothyroidotomy on every patient, because these invasive techniques are associated with a high rate of complications and are not necessary in most airway management episodes. Rather, we argue that anesthesiologists should develop judgment with respect to their skills, experience, and knowledge regarding the choice of technique and drugs, with the goal of optimizing the first nonsurgical attempt. To evaluate the literature support for our argument, we reviewed the evidence with respect to (1) the concept of first-pass intubation success, (2) intubation success rates for physicians and nonphysician providers, and (3) the impact of training on first-pass and overall pass success rates.

METHODS

By using the key words "multiple intubation attempts," "first-pass success," "intubation," "learning curve," we

Accepted for publication May 1, 2015.

Funding: Departmental.

The authors declare no conflicts of interest.

Reprints will not be available from the authors.

Address correspondence to Michael Bernhard, MD, Emergency Department, University Hospital of Leipzig, Liebigstrasse 20, D-04103 Leipzig, Germany. Address e-mail to michael.bernhard@medizin.uni-leipzig.de.

Copyright © 2015 International Anesthesia Research Society DOI: 10.1213/ANE.00000000000891 searched MEDLINE, EMBASE, and PubMed to identify relevant studies and expanded our search to include references from those articles. Citations from the past 5 years in which paramedics, in-hospital physicians, and prehospital physicians performed emergency airway management were also reviewed (n = 153). Articles judged relevant by 2 authors were included for full review (n = 35).

RESULTS

The Effects of Multiple Intubations Attempts on Complication Rate

We found 8 studies demonstrating an association between multiple intubation attempts and complications (Table 1). Three studies evaluated the magnitude of the increase in complication rate (with \geq 3 intubation attempts) with odds ratios of 6.7 (n = 2284),¹⁴ 4.7 (n = 1903),¹⁵ and 4.5 (n = 2616).¹⁶ A fourth study found a similar association with the largest increase occurring during the second attempt, and an odds ratio of 7.5 for multiple attempts (n = 1828).³

A 2004 analysis of 2833 airway management episodes further supports the increase in risk with multiple laryngoscopies.¹⁷ Multiple attempts were associated with an almost 10-fold increase in the risk of hypoxemia, esophageal intubation, aspiration, and cardiac arrest. In another 2014 abstract, >1 intubation attempt was associated with a 4-fold increase in severe complication rate and a 5-fold increase in total complication rate.¹⁸ A contemporaneous study of prehospital critical care teams found a similar result.¹⁹

A 2014 emergency room registry review found that patients with a first-pass intubation failure were less likely to achieve return of spontaneous circulation.²⁰ Data from paramedics,²¹⁻²⁴ prehospital physicians,^{19,22,25,26} and in-hospital physicians^{3,27-32} also indicate that first-pass success rates differ by provider type (Table 2 and Figs. 1 and 2). First-pass success rates ranged from 46.4% to 77.2% for paramedics, 71.2% to 87.5% for prehospital physicians, and 60.7% to 97.3% for in-hospital physicians.

If multiple attempts increase the risk of adverse airway events, then one strategy to improve airway management outcomes is to focus on training in airway management. Evidence suggests that training indeed improves first-pass success rates. One 2011 study of prehospital intubation²⁵ found a higher first-pass success rate with experience of >6 months. Another study of paramedics with a median of 10 previous intubations found an odds ratio of 1.09 for success with each increase in the number of previous intubations.²⁴ A 2012 study in anesthesia residents found that first-pass success rates did not stabilize until >150 intubations had been

www.anesthesia-analgesia.org 1389

From the *Emergency Department, University Hospital of Leipzig, Leipzig, Germany; †Department of Emergency Medicine, University of Michigan, Ann Arbor, Michigan; ‡Department of Anesthesiology, University Hospital of Heidelberg, Heidelberg, Germany; and \$Department of Anesthesiology and Critical Care Medicine, Innsbruck Medical University, Innsbruck, Austria.

Copyright © 2015 International Anesthesia Research Society. Unauthorized reproduction of this article is prohibited.

Study	ts of Multiple Intu Study design	Setting	Patients	Findings
Martin et al. ¹⁴	Prospective observational study	In-hospital physicians	n = 3423	≥3 intubation attempts were an independent predictor of the composite complication outcome (aOR = 6.7, 95% CI = 3.2–14.2, P = 0.001)
Mort ¹⁷	Prospective observational study	In-hospital physicians	n = 2833	In 10% \geq 3 intubation attempts, comparison \leq 2 intubation versus \geq 3 intubation attempts: hypoxemia, 10.5% vs 70%; severe hypoxemia (Spo ₂ < 70%), 1.9% vs 28%; esophageal intubation, 4.8% vs 51.4%; regurgitation, 1.9% vs 22%; aspiration, 0.8% vs 13%; bradycardia, 1.6% vs 18.5%; and cardiac arrest, 0.7% vs 11% (all <i>P</i> < 0.001)
Hasegawa et al. ¹⁶	Multicenter prospective JEAN registry	In-hospital physicians	n = 2616	11% ≥3 intubation attempts, comparison ≤2 intubation versus ≥3 intubation: all adverse events, 9% vs 35%; major adverse events, 5% vs 23%; esophageal intubation, 3% vs 17%; minor adverse events (e.g., dental/lip trauma, mainstem bronchus intubation), 4% vs 14%; ≥3 multiple intubations were independently associated with adverse events (aOR = 4.5; 95% Cl = 3.4–6.1)
Hasegawa et al. ¹⁵	Multicenter prospective JEAN	In-hospital physicians	n = 1903	Multiple intubation attempts (≥3) were independently associated with overall adverse events (aOR = 4.7; 95% CI = 3.4–6.4; P < 0.001)
Sakles et al. ³	Retrospective observational study	In-hospital physicians	n = 1828	Increased incidence of adverse events because of the number of intubation attempts: FPS, 14.2%; SPS, 47.2%; TPS, 63.6%; >3 intubation attempts: 70.6%, comparison FPS and \geq 2 multiple intubation attempts: desaturation (9.2% vs 37.8%), aspiration (0.8% vs. 5.9%), and oesophageal intubation (0.0% vs. 15.8%), multiple intubation attempts were a predictor of the occurrence of \geq 1 adverse events (aOR = 7.52, 95% CI = 5.86–9.63)
Duggan et al. ¹⁸	Prospective observational study	In-hospital physicians	n = 271	≥2 intubation attempts were associated with a 4-fold increase in severe complication rate, and a 5-fold increase in total complication rate
Rognås et al. ¹⁹	Prospective observational study	Prehospital physicians	n = 683	22.4% ≥2 intubation attempt, complication rate: FPS, 7.4%; SPS, 23.3%; ≥2 intubation attempts, 32.2%; ≥2 multiple intubation attempts were associated with an increased overall incidence of complications
Kim et al. ²⁰	Retrospective, registry data	In-hospital physicians	n = 512	FPS, 85%; patients without FPS had a significant lower rate of ROSC (42.9% vs 59.8%, $P = 0.0006$), patients without FPS had a decreased chance of a ROSC (OR = 0.40; 95% CI = 0.23–0.71; $P = 0.002$)

aOR = adjusted odd ratio; CI = confidence interval; FPS = first-pass success; JEAN = Japanese Emergency Airway Network; OR = odds ratio; SPS = second-pass success; TPS = third-pass success; ROSC = return of spontaneous circulation.

performed.33 Studies of nonanesthesiologists in the intensive care unit also found that more airway management experience correlated with a lower incidence of multiple intubation attempts³¹ and that a higher number of previous attempts³¹ correlated with greater first-pass success.³⁰

DISCUSSION

Although it seems intuitively obvious that the first intubation attempt during emergent airway management should be optimized for success, real-world considerations often intervene. Among these are equipment availability, practical issues, and cost. Unfortunately, airway managers often lack accurate data to help them decide the value of a successful first-pass intubation. We found that multiple intubation attempts were associated with an increased rate of severe morbidity, such as hypoxia, aspiration, and bradycardia (Table 1). Succeeding with the first intubation attempt is also important because intubation conditions may deteriorate substantially after an unsuccessful initial attempt.^{13,34} Thus, targeting a high first-pass intubation success rate during emergency airway management may reduce severe airway management-related complications.1

Available data suggest that both amount (number of previous intubations) and type (in-hospital or anesthesia specialty [versus nonanesthesia personnel]) of airway training play a role in increasing first-pass success. However, particularly for nonanesthesiologists, sufficient experience can be difficult to obtain. Observations from a large database (n = 129,000) of emergency medical service calls in Germany revealed that intubation of severely injured patients outside the hospital is performed less than once a month per provider,35 suggesting that maintaining airway management skills is difficult with on the job experience alone.

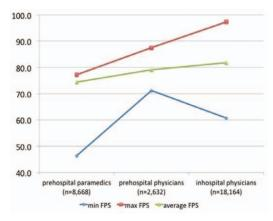
The question arises: How much training do airway providers need to optimize the first-pass intubation success rate? We found that anesthesia residents did better than nonanesthesia residents at all levels of training.³¹ Further, in our own hospital, at least 150 intubations were needed to reach a "plateau" in terms of future intubation success.33 However, even an individual with several hundred intubations may not be considered fully competent.8 UK Guidelines recommend that health care personnel providing prehospital airway care: "should have the same level of training as an individual who is allowed to provide in-hospital emergency airway management unsupervised using rapid sequence induction in the emergency department"36 and suggest a minimum of 2 years of training in emergency subspecialties and at least 1 year of anesthesia.

Although our literature search was remarkably consistent regarding the importance of first-pass success,

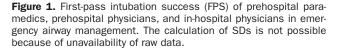
ANESTHESIA & ANALGESIA

Table 2. First-Pass Success and Other Variables of Emergency Airway Management											
					Multiple intubation attempts, n (%)		Cormack/Lehane grade, n (%)				
	Study design	n	FPS, n (%)	OPS , n (%)	≥2	≥3	1/2	3/4			
In-hospital physicians											
Sakles et al. ³	Retrospective, ED	1828	1333 (72.9)	NR	495 (37.1)	NR	NR	NR			
Fogg et al. ²⁸	Prospective, ED	295	246 (83.4)	295 (100.0)	49 (16.6)	10 (3.4)	219 (76.0)	27 (24.0)			
Varga et al.32	Retrospective, ED	490	477 (97.3)	486 (99.2)	8 (1.6)	NR	NR	NR			
Cho et al.27	Retrospective, ED	10,942	8774 (80.2)	NR	NR	NR	11,443 (85.1)	2001 (14.9)			
Griesdale et al.29	Prospective, ICU	136	91 (66.9)	136 (100.0)	45 (33.1)	18 (13.2)	119 (88.1)	16 (11.9)			
Hirsch-Allen et al. ³¹	Prospective, mixed	191	116 (60.7)	191 (100.0)	75 (63.0)	30 (25.2)	165 (88.7)	21 (11.3)			
Grissom et al. ³⁰	Prospective, mixed	4282	3824 (89.3)	4281 (100.0)	458 (10.7)	NR	4078 (91.4)	385 (8.6)			
	Total	18,164	14,861 (81.8)	5389 (99.9)	1130 (23.0)	58 (9.3)	16,024 (86.7)	2450 (13.3)			
Prehospital physicians											
Rognås et al. ¹⁹	Prospective	683	530 (77.6)	681 (99.7)	153 (22.4)	NR	569 (83.7)	111 (16.3)			
Harris and Lockey ²⁵	Prospective	400	350 (87.5)	399 (99.8)	50 (12.5)	4 (1.0)	323 (81.0)	76 (19.0)			
Jabre et al. ²⁶	Prospective	817	582 (71.2)	816 (99.9)	235 (28.8)	NR	682 (83.5)	135 (16.5)			
Peters et al.22	Retrospective	732	619 (84.5)	NR	NR	NR	548 (86.4)	86 (13.6)			
	Total	2632	2081 (79.1)	1896 (99.8)	438 (23.1)	4 (1.0)	2122 (83.9)	408 (16.1)			
Prehospital paramedics											
Prekker et al. ²³	Prospective	7521	5807 (77.2)	7425 (98.7)	1706 (22.7)	426 (5.7)	5004 (75.4)	1631 (24.6)			
Diggs et al. ²¹	Retrospective	74,993	NR	63,956 (85.3)	8024 (10.7)	1200 (1.6)	NR	NR			
Peters et al. ²²	Retrospective	571	265 (46.4)	NR	NR	NR	424 (92.2)	36 (7.8)			
Warner et al. ²⁴	Prospective, students	576	380 (66.0)	507 (88.0)	NR	NR	NR	NR			
	Total	83,661	6452 (74.4)	71,888 (86.5)	9730 (11.8)	1626 (2.0)	5428 (76.5)	1667 (23.5)			

% = related to reported data; ED = Emergency Department; FPS = first-pass success; ICU = intensive care unit; OPS = overall pass success; NR = not reported.

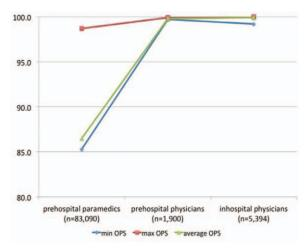


*note that calculation of standard deviations is not possible due to unavailability of raw data.



we may not have identified all available studies. Of the ones we did identify, a control group was often lacking and patient factors may have contributed to intubation success. Because of lack of survival data, we could not determine whether intubation attempts correlated with survival. In addition, emergency airway management in the prehospital setting, emergency department, and intensive care units may differ, making studies harder to compare.

Our take-home message is more complex than "every effort should be made to secure the airway on the first, well-prepared intubation attempt", although the mnemonic "the first shot is often the best shot" is very appealing. First, anticipating severe adverse events if the first intubation attempt fails is an important aspect of a "first-shot best



*note that calculation of standard deviations is not possible due to unavailability of raw data.

Figure 2. Overall pass intubation success (OPS) of prehospital paramedics, prehospital physicians, and in-hospital physicians in emergency airway management. The calculation of SDs is not possible because of unavailability of raw data.

shot" approach. Second, anesthesiology training improves first-pass success rates, although whether such training requires 150 successful intubations as in a German study or 3 years of clinical training as in a UK recommendation is unclear. Third, sufficient optimization of first-pass success rates is difficult to obtain and/or to maintain for many airway managers because of a lack of experience with the procedure. Fourth, there are insufficient data for determining whether more simulation will improve first-pass intubation rates. Finally, when managing an airway, each individual should assess the odds of initial success versus possible problems or complications and build in an appropriate margin for safety.

November 2015 • Volume 121 • Number 5

www.anesthesia-analgesia.org 1391

Copyright © 2015 International Anesthesia Research Society. Unauthorized reproduction of this article is prohibited.

DISCLOSURES

Name: Michael Bernhard, MD.

Contribution: This author helped write the manuscript. **Attestation:** Michael Bernhard approved the final manuscript, attests to the integrity of the original data and the analysis reported in this manuscript, and is the archival author. **Name:** Torben K. Becker, MD.

Contribution: This author helped write the manuscript. **Attestation:** Torben K. Becker approved the final manuscript, helped design the study, and prepared the manuscript. **Name:** André Gries, MD.

Contribution: This author helped write the manuscript. **Attestation:** André Gries approved the final manuscript, helped design the study, and prepared the manuscript.

Name: Jürgen Knapp, MD.

Contribution: This author helped write the manuscript. **Attestation:** Jürgen Knapp approved the final manuscript, helped design the study, and prepared the manuscript. **Name:** Volker Wenzel, MD, MSc.

Contribution: This author helped write the manuscript.

Attestation: Volker Wenzel approved the final manuscript, helped design the study, and prepared the manuscript.

This manuscript was handled by: Avery Tung, MD.

REFERENCES

- 1. Cook TM, Woodall N, Frerk C; Fourth National Audit Project. Major complications of airway management in the UK: results of the Fourth National Audit Project of the Royal College of Anaesthetists and the Difficult Airway Society. Part 1: anaesthesia. Br J Anaesth 2011;106:617–31
- 2. Cook TM, Woodall N, Harper J, Benger J; Fourth National Audit Project. Major complications of airway management in the UK: results of the Fourth National Audit Project of the Royal College of Anaesthetists and the Difficult Airway Society. Part 2: intensive care and emergency departments. Br J Anaesth 2011;106:632–42
- 3. Sakles JC, Chiu S, Mosier J, Walker C, Stolz U. The importance of first pass success when performing orotracheal intubation in the emergency department. Acad Emerg Med 2013;20:71–8
- 4. Lossius HM, Røislien J, Lockey DJ. Patient safety in pre-hospital emergency tracheal intubation: a comprehensive meta-analysis of the intubation success rates of EMS providers. Crit Care 2012;16:R24
- 5. Kheterpal S, Martin L, Shanks AM, Tremper KK. Prediction and outcomes of impossible mask ventilation: a review of 50,000 anesthetics. Anesthesiology 2009;110:891–7
- Bernhard M, Beres W, Timmermann A, Stepan R, Greim CA, Kaisers UX, Gries A. Prehospital airway management using the laryngeal tube. An emergency department point of view. Anaesthesist 2014;63:589–96
- 7. Timmermann A, Russo SG, Eich C, Roessler M, Braun U, Rosenblatt WH, Quintel M. The out-of-hospital esophageal and endobronchial intubations performed by emergency physicians. Anesth Analg 2007;104:619–23
- von Goedecke A, Herff H, Paal P, Dörges V, Wenzel V. Field airway management disasters. Anesth Analg 2007;104:481–3
- 9. Apfelbaum JL, Hagberg CA, Caplan RA, Blitt CD, Connis RT, Nickinovich DG, Hagberg CA, Caplan RA, Benumof JL, Berry FA, Blitt CD, Bode RH, Cheney FW, Connis RT, Guidry OF, Nickinovich DG, Ovassapian A; American Society of Anesthesiologists Task Force on Management of the Difficult Airway. Practice guidelines for management of the difficult airway: an updated report by the American Society of Anesthesiologists Task Force on Management of the Difficult Airway. Anesthesiology 2013;118:251–70
- Combes X, Jabre P, Margenet A, Merle JC, Leroux B, Dru M, Lecarpentier E, Dhonneur G. Unanticipated difficult airway management in the prehospital emergency setting: prospective validation of an algorithm. Anesthesiology 2011;114:105–10

- Combes X, Le Roux B, Suen P, Dumerat M, Motamed C, Sauvat S, Duvaldestin P, Dhonneur G. Unanticipated difficult airway in anesthetized patients: prospective validation of a management algorithm. Anesthesiology 2004;100:1146–50
- Xue FS, Liao X, Yuan YJ, Wang Q, Liu JH. Management of unanticipated difficult airway in the prehospital emergency setting. Anesthesiology 2011;115:441–2
- Yan Z, Tanner JW, Lin D, Chalian AA, Savino JS, Fleisher LA, Liu R. Airway trauma in a high patient volume academic cardiac electrophysiology laboratory center. Anesth Analg 2013;116:112–7
- 14. Martin LD, Mhyre JM, Shanks AM, Tremper KK, Kheterpal S. 3,423 emergency tracheal intubations at a university hospital: airway outcomes and complications. Anesthesiology 2011;114:42–8
- 15. Hasegawa K, Hagiwara Y, Imamura T, Chiba T, Watase H, Brown CA III, Brown DF. Increased incidence of hypotension in elderly patients who underwent emergency airway management: an analysis of a multi-centre prospective observational study. Int J Emerg Med 2013;6:12
- 16. Hasegawa K, Shigemitsu K, Hagiwara Y, Chiba T, Watase H, Brown CA III, Brown DF; Japanese Emergency Medicine Research Alliance Investigators. Association between repeated intubation attempts and adverse events in emergency departments: an analysis of a multicenter prospective observational study. Ann Emerg Med 2012;60:749–54.e2
- Mort TC. Emergency tracheal intubation: complications associated with repeated laryngoscopic attempts. Anesth Analg 2004;99:607–13
- Duggan LV, Minhas KS, Griesdale DE, Miller TL, Zurba J, Deady B, Noseworthy R, Carter LV, Reynolds SC. Complications increase with greater than one endotracheal intubation attempt: experience in a Canadian adult tertiary-care teaching center. J Clin Anesth 2014;26:167
- Rognås L, Hansen TM, Kirkegaard H, Tønnesen E. Pre-hospital advanced airway management by experienced anaesthesiologists: a prospective descriptive study. Scand J Trauma Resusc Emerg Med 2013;21:58
- Kim J, Kim K, Kim T, Rhee JE, Jo YH, Lee JH, Kim YJ, Park CJ, Chung HJ, Hwang SS. The clinical significance of a failed initial intubation attempt during emergency department resuscitation of out-of-hospital cardiac arrest patients. Resuscitation 2014;85:623–7
- 21. Diggs LA, Yusuf JEW, De Leo G. An update on out-of-hospital airway management practices in the United States. Resuscitation 2014;85:885–92
- 22. Peters J, van Wageningen B, Hendriks I, Eijk R, Edwards M, Hoogerwerf N, Biert J. First-pass intubation success rate during rapid sequence induction of prehospital anaesthesia by physicians versus paramedics. Eur J Emerg Med 2014; [epub ahead of print]
- Prekker ME, Kwok H, Shin J, Čarlbom D, Grabinsky A, Rea TD. The process of prehospital airway management: challenges and solutions during paramedic endotracheal intubation. Crit Care Med 2014;42:1372–8
- 24. Warner KJ, Carlbom D, Cooke CR, Bulger EM, Copass MK, Sharar SR. Paramedic training for proficient prehospital endotracheal intubation. Prehosp Emerg Care 2010;14:103–8
- 25. Harris T, Lockey D. Success in physician prehospital rapid sequence intubation: what is the effect of base speciality and length of anaesthetic training? Emerg Med J 2011;28: 225–9
- 26. Jabre P, Galinski M, Ricard-Hibon A, Devaud ML, Ruscev M, Kulstad E, Vicaut E, Adnet F, Margenet A, Marty J, Combes X. Out-of-hospital tracheal intubation with single-use versus reusable metal laryngoscope blades: a multicenter randomized controlled trial. Ann Emerg Med 2011;57:225–31
- 27. Cho J, Cho YS, You JS, Lee HS, Kim H, Chung HS; Korean Emergency Airway Management Society. Current status of emergency airway management for elderly patients in Korea: multicentre study using the Korean Emergency Airway Management Registry. Emerg Med Australas 2013;25: 439–44
- 28. Fogg T, Annesley N, Hitos K, Vassiliadis J. Prospective observational study of the practice of endotracheal intubation in

1392 www.anesthesia-analgesia.org

ANESTHESIA & ANALGESIA

Copyright © 2015 International Anesthesia Research Society. Unauthorized reproduction of this article is prohibited.

the emergency department of a tertiary hospital in Sydney, Australia. Emerg Med Australas 2012;24:617–24

- Griesdale DE, Bosma TL, Kurth T, Isac G, Chittock DR. Complications of endotracheal intubation in the critically ill. Intensive Care Med 2008;34:1835–42
- 30. Grissom TE, Sappenfield J, Galvagno SM Jr, Cherry SV, Chang YC, Hu PF. Performance assessment in airway management training for nonanesthesiology trainees: an analysis of 4,282 airway procedures performed at a level-1 trauma center. Anesthesiology 2014;120:185–95
- 31. Hirsch-Allen ÄJ, Ayas N, Mountain S, Dodek P, Peets A, Griesdale DE. Influence of residency training on multiple attempts at endotracheal intubation. Can J Anaesth 2010;57:823–9
- Varga S, Shupp JW, Maher D, Tuznik I, Sava JA. Trauma airway management: transition from anesthesia to emergency medicine. J Emerg Med 2013;44:1190–5
- Bernhard M, Mohr S, Weigand MA, Martin E, Walther A. Developing the skill of endotracheal intubation: implication for emergency medicine. Acta Anaesthesiol Scand 2012;56:164–71
- Cook TM, MacDougall-Davis SR. Complications and failure of airway management. Br J Anaesth 2012;109(suppl 1):i68–85
- Gries A, Zink W, Bernhard M, Messelken M, Schlechtriemen T. Realistic assessment of the physician-staffed emergency services in Germany. Anaesthesist 2006;55:1080–6
- Herff H, Wenzel V, Lockey D. Prehospital intubation: the right tools in the right hands at the right time. Anesth Analg 2009;109:303–5